IN-VEHICLE Computing Version. 2024-01-19

SD-3122

Intel® 11th Gen Core™ 1185G7E CPU 2x LAN/ 2x HDMI/ 1x DVI/ 2x COM/ DC 9-60V Input In-Vehicle Computer

Features

- Intel® 11th Gen Core™ i7-1185G7E
- 3 x M.2 & 2 x mPCle Slots for WWAN / Wi-Fi / SSD /GPS / CAN Expansion
- 9V 60VDC Wide Power Input
- Smart Vehicle Power Management
- 2 x RS-232/422/485 Serial Port
- 4 x DI / 4 x DO / 2 x Analog Input



Introduction

The SD-3122 Series is a robust line of in-vehicle computers designed for high-performance and reliable operation in challenging mobile environments. Powered by the Intel[®] 11th Gen Core™ i7-1185G7E CPU, these systems are equipped to handle demanding applications with ease. Key features include a wide range power input (9V-60VDC), intelligent vehicle power ignition, and an array of communication interfaces. With expansion slots supporting WWAN, Wi-Fi, GPS, and CAN modules, the series ensures seamless wireless connectivity. Two RS-232/422/485 serial ports, four digital inputs/outputs, and two analog inputs provide versatile interfacing options. Additionally, the system offers multiple video outputs with 2 HDMI and 1 DVI ports. The SD-3122 Series, engineered for the diverse needs of modern vehicular systems, is a testament to the convergence of advanced computing technology with rugged, mobile applications.

Specifications

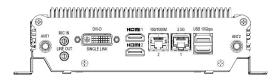
Overland			
System	System		
CPU	Intel® 11th Gen Core™ i7-1185G7E up to 2.8 GHz*		
	Intel® 11th Gen Core™ i5-1145G7E up to 2.6 GHz*		
	Intel® 11th Gen Core™ i3-1115G4E up to 3.0 GHz*		
	Intel® Celeron® 6305E 1.8 GHz		
	*CPU TPD is configured at 15W as the default setting.		
Memory	1 x DDR4-3200 SO-DIMM up to 32 GB		
Graphics	Intel® Iris® Xe / UHD Graphics (for Celeron® 6305E only)		
Network	1 x Intel® 2.5GbE supports vPro for Core i5 & i7 SKU 1 x Intel® Gigabit Ethernet		
Watchdog	1 ~ 255 Level Reset		
Security	TPM 2.0		
I/O			
Serial ATA	1 x SATA 6Gb/s		
Serial Port	2 x RS-232/422/485		
USB Port	2 x USB 3.2 Gen 2, 2 x USB 2.0		
Ethernet	2 x RJ-45 Ports for 1 x 2.5GbE and 1 x GbE		
Video Port	2 x HDMI 2.0b, 1 x DVI-D *Only supports Single-Link DVI-D cables		
GPIO Port	4 x DI (9~60V) / 4 x DO (5V / 100mA) 2 x Analog Input (0~60V w/0.5V accuracy)		
Audio	1 x MIC-in, 1 x Line-out		
Addio	TX WIO-III, TX LIIIG-OUL		
	1 x M.2 3042/52 Key B Slot w/ 2 x SIM Card Sockets for WWAN expansion		
Evnancian Buc	1 x M.2 2230 Key E slot for Wi-Fi/BT module		
Expansion Bus	1 x mPCle Full-size slot supports USB 3.0 and USB 2.0 w/ SIM card slot		
	1 x mPCle Full-size Slot supports PCle 3.0 x1 and USB 2.0		
Antenna	6 x Pre-cut Hole for External SMA Antenna		
	O A FIG-CULTION ON EXTENSION SIVIA ANTENNA		
Software			
Operating System	Windows 10/11 IoT 64-bit, Ubuntu 20.04/22.04 LTS 64-bit		

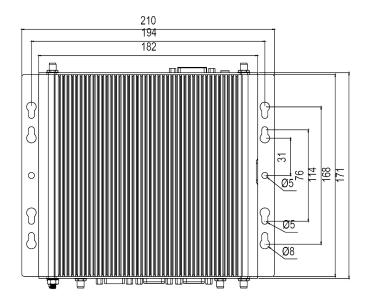
Environment	al	
Operating Temp.	-40 ~ 70°C (with SSD), ambient w/ 0.6m/s airflow	
Storage Temp.	-40 ~ 80°C	
Relative Humidity	10% RH – 90% RH (non-condensing)	
Vibration (with SSD)	IEC60068-2-64, random, 2.5G@5~500Hz, 1hr/axis	
	MIL-STD-810G, Method 514.6, Procedure I, Cat.4, DUT Operating	
Shock	MIL-STD-810G, Method 516.6, Procedure I, Trucks and semi- trailers=15G (11ms) with SSD, DUT Operating	
Certifications / Approvals	CE, FCC Class A, E-Mark	
Storage		
T	1 x SATA Connector for 2.5" SATA HDD/SSD	
Туре	1 x M.2 2280 Key M for NVMe SSD	
Power Requirement		
Power Input	DC 9 - 60V Input	
Power Mgmt.	Ignition Management for Variety Vehicle	
Power Off Control	Power off delay time setting by BIOS and customised utility	
UPS (Optional)	Internal battery Kit for about 10 mins operating *UPS backup time varies depending on actual overall system power consumption. *Operating temperature will be 0~55°C with the battery kit. Build-in Battery	
Mechanical		
Construction	Aluminum Alloy	
Mounting	Wall-mount, VESA-mount, Din Rail Mounting Kit	
Weight	1,800g	
Dimensions	210 x 171 x 54 mm (w/ mounting kit)	


All specifications are subject to change without notice.

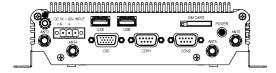
Dimensions

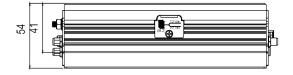
Unit: mm











Ordering Information

Part Number	SD-3122-zz zz=i7=Core™ i7-1185G7E, zz=i5=Core™ i5-1145G7E, zz=i3=Core™ i3-1115G4E; zz=C1=Celeron® 6305E
Description	Intel® 11th Gen Core™ i7 / i5 / i3 / Celeron® Processor with 2 x LAN/ 2 x HDMI/ 1 x DVI/ 2 x COM/ DC IN 9-60V In-Vehicle Computer
State of Origin	Made in China

Optional Accessories

DRAM	DDR4 SO-DIMM 3200 4GB~32GB (-40~85°C)
SATA SSD	2.5 Inch SATA SSD TLC 128GB~1TB (-40~85°C) M.2 2280 Key M NVMe 256 GB~1 TB TLC (-40~85°C)
Wi-Fi / BT Module	M.2 2230 Key A+E Wi-Fi 6 + Bluetooth 5.2 module
WWAN Modem	M.2 3042/52 5G/LTE modem
GPS	mPCle GPS module
CAN Bus	mPCle CAN module
Battery Backup Kit	BAT-3000 kit 1150mAH 3S1P Battery kit (-10~60°C for Discharge)